#### **CanPRO®** Compact **Can Opener**

#### TURNS THE OLD CHORE OF OPENING CANS **COMPLETELY AROUND!**

- · Unlike conventional can openers, NEMCO's new CanPRO cuts from the side along the lid's outer seam - leaves the circumference and lip of the lid
- intact so the lid doesn't fall into the can The cutter never makes contact with the inside of the can
- No metal shavings fall into the food
- Lid comes off clean without jagged edges
- Entire unit is dishwasher safe

Counter Equipmen

· Easy-to-replace, precision ground stainless steel cutter - cuts up to 5,000 lids

56050-1	CanPRO Compact, Permanent Mount
	Screws into countertop
56050-2	CanPRO Compact, Temporary Mount
	Clamps securely to any counter up to 2 <sup>3</sup> /4" thick
56050-3	CanPRO Compact, Security Mount
	Screws into countertop and includes a locking capabilit
56022	Cutter Housing Assembly
56029	Cutter

#### **Easy Chopper II**<sup>™</sup>

- · Chops and slices big veggies with less effort
- Tough, lightweight aluminum construction
- Stainless steel blades
- Large cutting area, 4" square

N56500-1	¼″ square chop
N56500-2	¾″ square chop
N56500-3	½″ square chop
N56500-5	¼″ thick slice
N56500-6	¾″ thick slice
N56500-7	1/4" thick slice

# Easy Tomato Slicer II™

#### **NEW! ACCOMMODATES A LARGER TOMATO THAN THE** ORIGINAL

- · Pretensioned for trouble-free performance
- Compact, efficient, fast and simple to use
- The changeable cartridge blade set stays properly aligned and tightened without the
- need to adjust it Blades are razor-sharp stainless steel, while the frame and handles are constructed of commercial grade aluminum
- Slide board is high density polyethylene, treated with Microban® to prevent microbial growth

• 15″ w. x 8″ l. x 8″ h. **N55600-1** <sup>3</sup>/<sub>16</sub> "Cut Size **N55600-2** <sup>1</sup>/<sub>4</sub>" Cut Size



A SHARP BLADE IS SAFER AND MORE EFFICIENT. ASK YOUR SALES REPRESENTATIVE ABOUT REPLACEMENT BLADES. IT'S A GOOD IDEA TO REVIEW SAFE OPERATING PROCEDURES FOR ALL FOOD PREP EQUIPMENT LOCATED IN YOUR ESTABLISHMENT ON A REGULAR BASIS, ESPECIALLY WITH ALL NEW EMPLOYEES. PREVENTATIVE SAFETY MEANS FEWER WORKER'S COMPENSATION CLAIMS.

# Easy Slicer<sup>™</sup>

#### SLICES TO PERFECTION...FAST AND EASY TO OPERATE!

- · In seconds, produce mounds of uniformly sliced fresh vegetables, fruits and more with minimal training and big savings in time and labor!
- Stainless steel blades stay razor sharp
- · Add the optional suction cup mounting base (sold separately) for portability - attaches easily to countertops or other flat surfaces - machine removes in seconds for cleaning/storage - no bolts in the table
- Adjustable slicing thickness 1/16" increments to a maximum of 1/2" by simply turning a thumbscrew control

N55200AN 55816

21" l. x 10¾" w. x 16" h.

Suction Cup Mounting Base

# **Easy FryKutter**<sup>™</sup>

#### THE FASTEST, EASIEST WAY TO CUT POTATOES FOR FRENCH FRIES!

- · One smooth, easy motion cuts potatoes for french fries
- · Short throw handle travels half the distance of competitors' machines, reducing fatigue and increasing production
- Linkage engineered with superior thrust ratio so one smooth, easy pull delivers plenty of pressure to cut potatoes and other vegetables
- Cuts, chops and wedges
- Wall or countertop
- operation • 20″ l. x 9″ w. x 10″ h.

N55450-1	¼″ cutting grid
N55450-2	¾″ cutting grid
N55450-3	½″ cutting grid

# **Easy LettuceKutter**<sup>™</sup>

#### PROCESS A WHOLE HEAD OF CORED LETTUCE AT A TIME

- Cut mounds of crisp, fresh lettuce in seconds
- · Scalloped blades and clean slicing action cut one inch squares without crushing or bruising
- · Interlocked blades avoid flexing
- Replaceable blades for long life, no tensioning required
- Easy cleanup, pull one pin to remove the pusher block
- Clip-on blade assembly lifts out easily
- Angled, cast aluminum legs with no slip feet provide stable cutting base
- Manual locking pin keeps pusher block safely in place until operator releases for cutting

1" x 1" Square

N55650








(NSF,)





(NSE)

(NSE)

# **Concession Equipment**



- Six heat settings
- Solid-top, cast-iron French burners heat up quickly & evenly • Right burner on the horizontal is a 1500-watt cooker, while the 500-watt left burner is perfect for warming
- · Vertical units have the cooker in the front
- Durable, stainless steel construction
- Adjustable feet

(NSE) (ET))

208/240V 1500/2000 watt, 41/2" h. 6310-1-240 DOUBLE BURNERS - HORIZONTAL - 24" w. x 12" d. 6310-2 120V 2000 watt, 41/2" h. 6310-2-240 208/240V 2250/3000 watt, 41/2" h. DOUBLE BURNERS - VERTICAL - 12" w. x 24" d. 120V 2000 watt , 4½" h. 208/240V 2250/3000 watt, 4½" h. 6310-3 6310-3-240 208/240V 2250/3000 watt, 141/2" h. 6311-1-240 FOUR BURNERS - VERTICAL - 24" w. x 24" d. 208/240V 5250/7000 watt, 14½" h. 6311-2-240



#### **Commercial Food Processor** with Variable Speed Drive

- · Combination vegetable prep and vertical cutter-mixer
- Use lower speeds for soft products; medium speeds for high volume; medium high speeds to chop, mix, knead; and highest speeds for pureeing, homogenizing and emulsification
- 7 qt. stock-pot shaped stainless steel bowl with handle and see-thru lid
- Patented stainless steel "S" blade provides great vortex for increased mixing, chopping, pureeing, blending and kneading performance
- Comes with all metal continuous feed vegetable prep attachment with two deep feed openings and attached large feed pusher

((II)) ((II))

UL NSF

CAN/CSA Std C22.2 No. 195 ETL LISTED 990009

- Accommodates 39 different processing discs
- Efficient, reliable discharge plate
- Comes with one slicing and one grating disc
- 3 hp., (370-3450 RPM), 120V

R6VN Prepares 2000 plus servings in less than 3 hours

**Commercial Food Processor** 

Counter Equipmen

- Induction motor magnetic sa and motor brake
- Includes  $2\frac{1}{2}$  qt. mixing bowl, 2 slicing discs and a stainless s edge "Š" blade
- Accommodates 21 different di
- 120V, 3/4 hp., 1725 RPM
- R100 Prepares 400 servings in 3 hours



PROPER CLEANING AND SANITIZING PROCESSES REQUIRE THAT WORK AREAS SHOULD ALWAYS BE CLEANED BETWEEN THE PREPARATION OF COOKED AND RAW FOODS. IF AN AREA OR PIECE OF EQUIPMENT IS USED CONTINUOUSLY (WITH NO CHANGE IN FOOD TYPE), IT SHOULD **BE CLEANED EVERY FOUR HOURS. "THIS IS THE AMOUNT OF TIME** DURING WHICH THE NUMBER OF MICROORGANISMS CAN GROW LARGE ENOUGH TO CAUSE A MAJOR OUTBREAK.

f. 238. C

robot coupe<sup>®</sup> RAVIN



#### od Processor

- mbination vegetable prep and vertical cutter mixer • Accommodates 21 different discs
- Includes base unit, 31/2 qt. stainless steel cutter bowl, continuous feed attachment with discharge plate, one medium grating disc and one slicing disc
- 11/2 hp. motor, 120V, 1725 RPM

**R30I ULTRA D** Prepares 600 to 800 servings in 2<sup>1</sup>/<sub>2</sub> hours





- · Induction motor: magnetic safety system and motor brake
- Includes 3 qt. gray cutter bowl in ABS polycarbonate and stainless steel "S" blade • Vegetable preparation attachment with external ejection
- 2 disc and dicing kit included: 27577 (2mm) 5/4" grating disc and 27566 (4mm) 5/32" slicing disc plus 27265 dicing kit (10mm) 3/8"
- 120V, 1 speed, 2 hp.

**R2DICE** 

#### **Vertical Cutter-Mixers**

- 3-blade assembly, 3-phase, 2-speed motor
- · Pulse control and power indication lights
- · Self-centering cutter bowl with locking knob
- · Designed for vertical cutting and mixing: chops, purees, blends, mixes and kneads dough
- 208-240V

#### **COUNTER MODELS**

- **R8** 8 quart stainless steel bowl, 3 hp.
- R10 10 quart stainless steel bowl, 41/2 hp.

**R10ULTRA** 10 quart and 3<sup>1</sup>/<sub>2</sub> quart stainless steel bowls, 4<sup>1</sup>/<sub>2</sub> hp. **FLOOR MODELS** 

- R23T 24 quart stainless steel bowl, 6 hp.
- **R30T** 31 quart stainless steel bowl, 7 hp.
- R45T 47 guart stainless steel bowl, 131/2 hp.
- **R60T** 63 quart stainless steel bowl, 16 hp.





R10

#### **Power Mixers®**

- Self regulation speed system
- · All stainless steel knife, bell and shaft
- · Removable foot and blade, a Robot Coupe exclusive patented system
- Watertight sealed foot with a removable 3 blade configuration
- · Delivered with 1 stainless steel wall support
- 120V, single phase

#### **TURBO - 12,000 RPM**

MP350TURBO 14" shaft, 660 Watts, 1 hp. MP450TURBO 18" shaft, 840 Watts, 1.1 hp. **MP550TURBO** 21 " shaft, 840 Watts, 1.2 hp.

Maximum pan capacity: 50 qts. Maximum pan capacity: 100 qts. Maximum pan capacity: 200 qts.





(ETD) (ETD) UL NSF Std 763 Std 8 Certified to CAN/CSA Std C22.2 No ETL LISTED 99

rabat rookpe

DN DAT 0 0

R30T

(T) (T)

UL NSF Std 763 Std 8

CAN/CSA Std C22.2 No. 195 ETL LISTED 9900098

65.50



5 pc. Wedger

6 pc. Wedger

10 pc. Wedger

12 pc. Wedger

15004

15005

15007

15008

15001

15002

15009

15010

<sup>3</sup>‰″ Dicer <sup>1</sup>∕₂″ Dicer

6 pc. Corer

8 pc. Corer

Food Prep



- Forward/reverse switch Compact size and seamless construction
- Top mounted handle Rubber feet
- 7<sup>'</sup> cord and plug 115V

æ.

• 1 year parts and labor warranty

	CAPACITY	HP	
CC12	250 lb. of meat per hr.	1	9¼″ w. x 16½″ l. x 16⅔″ h.
CC22	450 lb. of meat per hr.	11/2	9⅔″ w. x 18¼″ l. x 20¾″ h.

# 131

# Food Prep, Blenders & Toasters

#### **Xtreme Blenders**

- · Great for soups, salsas, sauces, desserts, dressings and beverages
- 64 oz. (half gallon) Polycarbonate container included
- · Heavy-duty 3.5 hp. motor (peak input), 45,000 RPM's (bare motor speed)
- One piece dishwasher-safe removable jai
- · Limited 3 year motor, two year parts and labor warrantv • 120V

MX1000XT Paddle Switches MX1050XT Electronic Membrane Keypad ASK ABOUT OTHER AVAILABLE MODELS

#### **Bar Blenders**

- Die-cast zinc baked enamel base
- 2-speed, 1/2 hp. quiet motor
- Rugged, one-piece stainless steel cutting blade
- Removable blade assembly
- · Exclusive metal-reinforced rubber coupling, easily replaced on site
- 120V



(NSE)

> (**!!**\_) (NSE)

**MX1000XT** 

BB150 Polycarbonate Container, 48 oz. **BB150S** Stainless Steel Container, 32 oz.

## Margarita Madness<sup>®</sup> Blender

- · High-powered, high-speed blender prepares today's favorite drinks with fast, high-demand results
- Metal reinforced drive couplings can be replaced on site without a service call
- Features a 11/2 hp., 2 speed commercial motor, one piece stainless steel cutting blade, free extra drive coupling and a 48 oz. clear, unbreakable polycarbonate container
- 120V

**MMB142** 

## **Food Processors**

- Slice, shred, grate and julienne directly in the batch bowl
- · On/off and pulse controls
- Commercial high performance motor
- High impact, clear Lexan® bowl
- FP25 & FP25C includes serrated S-blade, 5/32" slicing disc, <sup>3</sup>/<sub>16</sub>" shredding disc, <sup>1</sup>/<sub>4</sub>" julienne disc
- FP40 & FP40C includes S-blade, 1/8" slicing disc and 3/16" shredding disc
- 5 year motor, 2 year parts limited warranty
- FP25  $2\frac{1}{2}$ " gt., w/Batch Bowl, 1 hp.
- FP25C 21/2" qt., w/Batch Bowl & Continuous Feed, 1 hp. **FP40** 4 qt., w/Batch Bowl, 11/2 hp.
- FP40C 4 qt., w/Batch Bowl & Continuous Feed, 11/2 hp.



- Convenient touch controls
- · Extra-high lift, toasting, defrost, reheat and cancel buttons (WCT702 &WCT704 only)
- Self centering bread rack Pull out crumb tray 120V • One year limited warranty



- WCT702 WCT704 **WCT708**
- 2 Slice Toaster, Chrome Plated Steel 4 Slice Toaster, Chrome Plated Steel 4 Slice Toaster, Brushed Stainless Steel





**FP40** 





# Tabletop & Floor Mixers

# Table Top Food Mixer

- Comes equipped with all stainless steel accessories including bowl screen, bowl, wire whip, dough hook, flat beater, ingredient chute and a plastic bowl cover
- Aluminum frame for strength and rigidity.4 hp. direct drive with proven 5 speed transmission
- Very efficient agitators to quickly produce quality food products
- Rotary knobs on the sides can be used both for speed adjustment and as an opening/closing function
- Wide agitator speed range from 70 rpm to 400 rpm
- 115V

**W5A** 5 qt. bowl, 9<sup>1</sup>/<sub>2</sub>" w. x 21<sup>1</sup>/<sub>4</sub>" d., 15<sup>3</sup>/<sub>4</sub>" h.







# **Planetary Mixers**

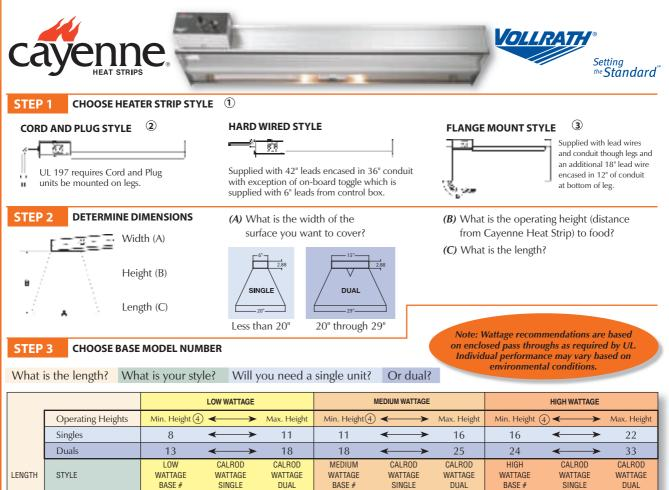
W20J

- Bowl raises and locks-in-position manually (except 20 quart mixers)
- Variable speed drive system
- Start and stop push buttons
- Stainless steel bowl screen, bowl, wire whip, dough hook and aluminum beater
- **W20J** comes equipped with a stainless steel bowl, stainless steel wire whip and an alloy flat beater
- Automatic stop of mixer when the bowl is lowered
- Sanitary and easy to clean
- 15 minute electrical timer with hold feature

TABLETOP OR FLOORMODELCAPACITYW20J21 qt.FLOOR MODELSW40A42 qt.W60A63 qt.

<b>DIMENSIONS (WXDXH)</b>	<b>HP</b>	<b>VOLTAGE</b>
17 <sup>7</sup> /8″ x 26 <sup>1</sup> /2″ x 34 <sup>7</sup> /8″	1	115V
21″ x 36″ x 475/8″	2	208/240V
251/2″ x 401/2″ x 555/8″	3	208/240V


# **Heat Lamps**



	0.0	-								
	Duals	13	<b>~~~&gt;</b>	18	18	<b>~~~&gt;</b>	25	24	<b>~~~&gt;</b>	33
LENGTH	STYLE	LOW WATTAGE BASE #	CALROD WATTAGE SINGLE	CALROD WATTAGE DUAL	MEDIUM WATTAGE BASE #	CALROD WATTAGE SINGLE	CALROD WATTAGE DUAL	HIGH WATTAGE BASE #	CALROD WATTAGE SINGLE	CALROD WATTAGE DUAL
18"	Cord and Plug	72671	300	n/a	72672	415	n/a	N/A		
	Hard Wired	72701	300	600	72702	415	830	72703	540	1080
	Flange Mount	72901	300	600	72902	415	830	72903	540	1080
24"	Cord and Plug	72674	400	n/a	72675	550	n/a	N/A		
	Hard Wired	72704	400	800	72705	550	1100	72706	720	1440
	Flange Mount	72904	400	800	72905	550	1100	72906	720	1440
30"	Cord and Plug	72677	510	n/a	72678	690	n/a	N/A		
	Hard Wired	72707	510	1020	72708	690	1380	72709	900	1800
	Flange Mount	72907	510	1020	72908	690	1380	72909	900	1800
36"	Cord and Plug	72680	610	n/a	72681	825	n/a	N/A		
	Hard Wired	72710	610	1220	72711	825	1650	72712	1080	2160
	Flange Mount	72910	610	1220	72911	825	1650	72912	1080	2160
42"	Cord and Plug	72683	720	n/a	72684	965	n/a	N/A		
	Hard Wired	72713	720	1440	72714	965	1930	72715	1260	2520
	Flange Mount	72913	720	1440	72914	965	1930	72915	1260	2520
48"	Cord and Plug	72686	820	n/a	72687	1100	n/a	N/A		
	Hard Wired	72716	820	1640	72717	1100	2200	72718	1435	2870
	Flange Mount	72916	820	1640	72917	1100	2200	72918	1435	2870
54"	Cord and Plug	72689	925	n/a	72690	1240	n/a	N/A		
	Hard Wired	72719	925	1850	72720	1240	2480	72721	1615	3230
	Flange Mount	72919	925	1850	72920	1240	2480	72921	1615	3230
60"	Cord and Plug	72692	1025	n/a	72693	1380	n/a	N/A		
	Hard Wired	72722	1025	2050	72723	1380	2760	72724	1800	3600
	Flange Mount	72922	1025	2050	72923	1380	2760	72924	1800	3600

① All heat strips are custom ordered and therefore cannot be cancelled or returned per Vollrath Terms & Conditions.

(2) Cord and Plug units are available up to 60" lengths. Cord and Plug units must be mounted on legs—order separately.





③ Flange Mount units are only available up to 72<sup>n</sup> lengths. Flange Mount dual units are provided with two sets of legs.
 ④ Minimum height is UL required minimum distance over a non-combustible surface.

Sounter Equipmen

# <u>Heat Lamps</u>

#### STEP 3 CONTINUED...

			LOW WATTAGE			MEDIUM WATTAGE			HIGH WATTAGE	
	Operating Heights	Min. Height	$\longleftrightarrow$	Max. Height	Min. Height	$\longleftrightarrow$	Max. Height	Min. Height	$\longleftrightarrow$	Max. Height
5	Singles	8	<b>~~~&gt;</b>	11	11	<b>~~~&gt;</b>	16	16	$\longleftrightarrow$	22
	Duals	13	$\longleftrightarrow$	18	18	$\longleftrightarrow$	25	24	$\longleftrightarrow$	33
LENGTH	STYLE	LOW WATTAGE BASE #	CALROD WATTAGE SINGLE	CALROD WATTAGE DUAL	MEDIUM WATTAGE BASE #	CALROD WATTAGE SINGLE	CALROD WATTAGE DUAL	HIGH WATTAGE BASE #	CALROD WATTAGE SINGLE	CALROD WATTAGE DUAL
66"	Hard Wired	72725	1120	n/a	72726	1515	n/a	n/a	n/a	n/a
	Flange Mount	72925	1120	2240	72926	1515	3030	n/a	n/a	n/a
72"	Hard Wired	72728	1230	2460	72729	1660	3320	n/a	n/a	n/a
	Flange Mount	72928	1230	2460	72929	1660	3320	n/a	n/a	n/a
84"	Hard Wired	72731	1440	2880	72732	1930	3860	72733	2520	5040
96"	Hard Wired	72734	1640	3280	72735	2200	4400	72736	2870	5740
108"	Hard Wired	72737	1850	3700	72738	2480	4960	72739	3230	6460
120"	Hard Wired	72740	2050	4100	72741	2760	5520	72742	3600	7200
132"	Hard Wired	72743	2240	4480	72744	3030	6060	72745	3960	7920
144"	Hard Wired	72746	2460	4920	72747	3320	6640	72748	4320	8640

5 66"-144" length units not available in 120V high watt option.

#### STEP 4 CHOOSE SINGLE OR DUAL, WITH OR W/OUT LIGHTS AND VOLTAGE. ADD SUFFIX TO BASE NUMBER.

	SINGLE	SINGLE WITH LIGHTS	DUAL	DUAL WITH LIGHTS
120V	01	11	21	31
208V	02	—	22	_
208/120V	—	12	_	/ 32
240V	03	_	23 /	/ _
240/120V	_	13	$\neg$	33

Only available options for Cord & Plug units.

#### 72923 Base Number 32 Lights/Voltage Option Control Option (Flang

#### LIGHTED UNITS ONLY

STEP 6

26"

9

	UNIT LENGTH	NUMBER OF 40 WATT SHATTERPROOF BULBS	TOTAL AMP OF LIGHTED SECTION (120V)	
54" - 72"         6         2.1         Note: Replacement           84" - 108"         8         2.8         Bulbs - Item           1204"         12         12         12	18" - 30"	2	.7	Nĭ/
54" - 72"         6         2.1         Replacement           84" - 108"         8         2.8         Bulbs - Item           1200" - 141"         12         12         12	36" - 48"	4	1.4	1
84" - 108"         8         2.8         Bulbs - Item           1202"         121"         12         12	54" - 72"	6	2.1	
100 111 10	84" - 108"	8	2.8	Bulbs – Item
	120" - 144"	12	4.2	

#### FLANGE MOUNT UNITS ONLY. THIS ADDITIONAL SUFFIX DESIGNATES LEG HEIGHT.

#### STEP 5 CHOOSE YOUR CONTROL OPTION SUFFIX.

Controls cannot be retro fitted.

Ŷ. •

ιy

Remote Installation

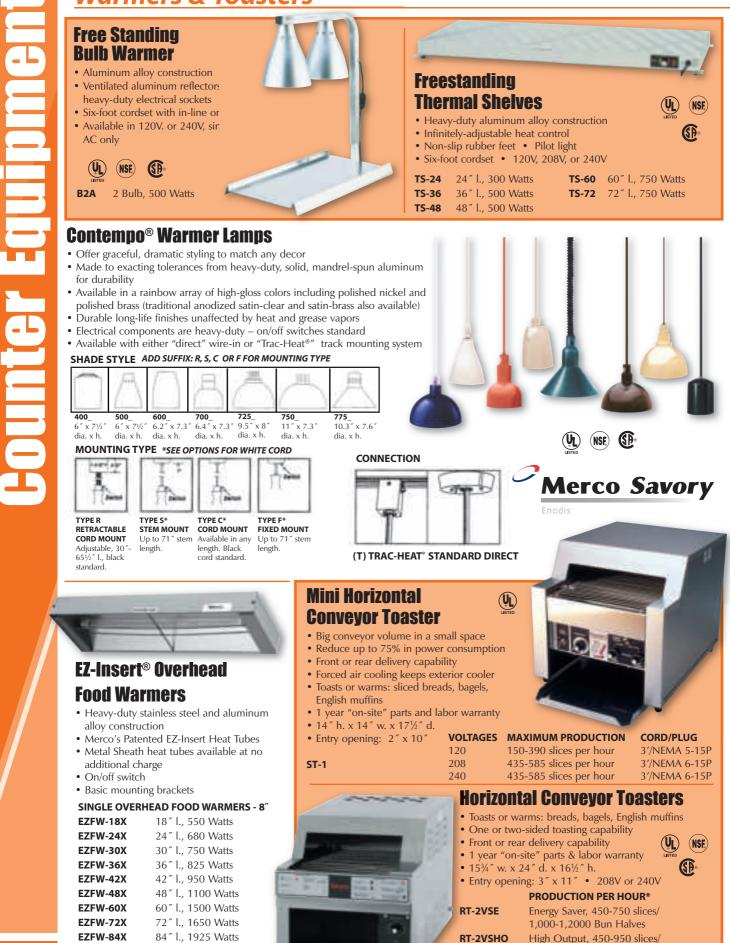
CONTROL OPTIONS	OPTION SUFFIX
On board toggle①	9
Only option for Cord and Plug (series 726XX)②	
On board toggles are not available for high wattage units	
Remote Toggle Switch	/ 6
Remote Infinite Switch	/ 7
No Control (OEM applications) ③	5
<ol> <li>Not available on High Wattage units</li> <li>Must specify: 10 amp or lower 10.1–20 amp (includes 2 relay switches) 20 amp or higher (includes 2 relay switches)</li> </ol>	
③Not available on Flange Mount units	
	g Height Mount Only)

CORD AND PLUG AND HARD WIRED **CATALOG NUMBERS ARE COMPLETE AFTER STEP 5.** 

#### COMPLETE ORDERING CATALOG NUMBER EXAMPLE

HEAT STRIPS

			72923	32	6	6
LEG HEIGHT	SUFFIX	72923 32 6 6 Base Lights/Voltage Control Leg Height Number Option Option (Flange Mount Only)	60" Medium Wattage Flange	208V Dual with lights	Remote Toggle	20" Direct Mount Legs
8"	0		Mount	0		
10"	1					ODTIONS
12"	2		DON'T		<b>R MOUNTING</b>	
14"	3		-	AND KOOL	-TOUCH TRIM.	
16"	4 /					
18"	5 /	Leg Height represents the			VOLLRATH	8
20"	6 /	distance from	and the second s	14		Setting
22"	7	the bottom of the heat strip to				Setting ™ <b>Standard</b> <sup>™</sup>
24"	8	the work surface.	l ca	venr	)e	
0.61	0			y 🗸 I II .		



1,200-1,6000 Bun Halves

\*DEPENDING ON VOLTAGE AND DRYNESS OF BREADS

EZFW-96X

96" I., 2200 Watts

ASK ABOUT OTHER AVAILABLE MODELS

# **Merchandisers**



#### **Euro® Series Hot Food Merchandisers**

- Patented EZ-Insert  $\ensuremath{^{\ensuremath{\oplus}}}$  type heat tubes in top and middle shelves with insulated heat cable base unit
- Individual, infinitely-adjustable heat controls and pilot lights for all three levels
- Bright incandescent illumination in top and middle shelves with on/off switch
- Stainless steel work surfaces
   Adjustable 4 "NSF legs
- Removable, sliding glass doors on cook side
   One-piece curved front glass
- Pan racks (pans optional)
   Six-foot cordset
- All models are available in 120V, 120/208V, or 120/240V, single phase AC only, model ES1-1P available in 120V only
   26 " d. x 33<sup>1</sup>/<sub>4</sub>" h.
- ES-1-1P ES-2-2P ES-3-3P
- 16½″ l., 1460 Watts 33″ l., 1620 Watts 44″ l., 1980 Watts



### **Pizza Display Hold Cabinets**

THE FIRST AND ONLY ROUNDED DISPLAY FOR THE ULTIMATE PRODUCT MERCHANDISING

- Innovative heating system provides gentle heat consistently on each pizza throughout the cabinet for optimal holding performance
- Large back lit merchandiser encourages impulse sales
- Temperature range of 140°-175° F
- Temperature display for accurate control of the cabinet temperature
- Rotating 4-shelf pizza rack Heavy duty aluminum construction
- Sandwich and pretzel cabinets available 24" w. x 24" d. x 36" h. 120V

DHC-24	Standard w/Pizza Graphic,1175 Watts
DHC-24H	Humidified w/Pizza Graphic, 1500 Watts
DHC-24D	Front Door w/Pizza Graphic, 1175 Watts
DHC-24HD	Humidified & Front Door w/Pizza Graphics, 1500 Watts



## **Pizza Dispensing Cabinets**

THE PERFECT CHOICE FOR SELF-SERVE

- Specifically designed to hold and dispense boxed pizza products
  The cabinets feature insulated heat cables on each level to hold
- pizza at peak temperature without continued cooking
- Three spacious levels with a forward-slant design keep pizza boxes to the front, where a stop bar allows easy self-service access
- Utilizes bright incandescent illumination, enhancing merchandising benefits and product appearance
- 120V

PDC2-2123	21 <sup>5</sup> ⁄ <sub>8</sub> ″ w. x 23 <sup>7</sup> ⁄ <sub>8</sub> ″ d. x 30 <sup>7</sup> ⁄ <sub>8</sub> ″ h., 995 Watts
PDC2-2723	275⁄8″ w. x 237⁄8″ d. x 307⁄8″ h., 1187 Watts
PDC2-3623	36 <sup>5</sup> / <sub>8</sub> ″ w. x 23 <sup>7</sup> / <sub>8</sub> ″ d. x 30 <sup>7</sup> / <sub>8</sub> ″ h., 1597 Watts
PDC3-2123	21½ ″ w. x 23½ ″ d. x 39″ h., 1485 Watts
PDC3-2723	275⁄8″ w. x 237⁄8″ d. x 42″ h., 1772 Watts
PDC3-3623	365/8″ w. x 237/8″ d. x 42″ h., 2387 Watts
	PDC2-2723 PDC2-3623 PDC3-2123 PDC3-2723

## Newly Designed Fried Food Holding Stations

VIGEN

CHEESE CHEESE

SAURAGE PEPPERDA



Ŵ

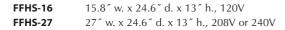
REDUCE WASTE AND IMPROVE PROFITS BY EXTENDING THE LIFE OF YOUR FRIED FOODS!

THE WORKS

- Heavy-duty stainless steel construction
- Removable product dividers, product tray and grease tray
- Internally controlled air temperature of 230°F directed over and through fried foods to maintain optimum product temperature and crispness

PD

- Lighted on/off switch
- 1 year warranty on parts and labor





FFHS-16

**GAS GRIDDLES** 

CLAGGHT-24-NG

CLAGGHT-36-NG

THERMOSTATIC CONTROLS

# **Counter Cooking**



#### **Redhots® Countertop Griddles**

- Polished <sup>3</sup>/<sub>4</sub>" thick steel griddle plate assembly, stainless steel 2<sup>1</sup>/<sub>4</sub>" high splash guard on rear and both sides
- · Stainless steel front and aluminized double wall constructed sides
- Full length front grease trough complete with stainless steel grease drawer and 4" adjustable feet
- Front panels are recessed, providing safe access to controls

#### **ELECTRIC GRIDDLES**

- Recessed thermostatic controls, adjustable from 100° to 450°
- Tubular designed heating elements provide uniform distribution of heat over entire griddle surface

#### **GAS GRIDDLES**

- · Models available with manual control valves or thermostatic controls • Burner assemblies are "U"-shaped aluminized steel for
- even heat distribution
- · Complete with an internal airflow design which prevents flame liftoff
- Units field convertible to LP gas

LENGTH	BTU'S	ELECTRIC GRIDDLES	LENGTH
24"	60,000	CLEGH-24-240	24"
36"	90,000	CLEGH-36-240	36"
48"	120,000	CLEGH-48-240	48"



MANUAL CONTROLS

CLAGGH-24-NG

CLAGGH-36-NG





#### **Redhots® Countertop Char-Broiler**

- Adjustable manual control valves, adjustable heavy duty cast iron grates, aluminized double wall constructed sides, wraparound splash guard on rear and sides
- Full length grease trough with grease drawer and adjustable feet
- · Recessed front panels provide safe access to controls
- Natural gas (NG) models feature a conversion pressure regulator that allows easy conversion to LP, using kit provided

#### **RADIANT CHAR-BROILERS**

· Cast iron burners with stainless steel removable shields LAVA ROCK CHAR-BROILERS

**BTU'S** 

80,000

120,000

160,000

• "U" shaped burner combined with heavy duty stainless steel radiant to allow even heat distribution

	LAVA ROCK	BTU'S	NSF
)	CLCHRBL-24-NG	64,000	
)	CLCHRBL-36-NG	96,000	
C	CLCHRBL-48-NG	128,000	LISTED

### **Redhots® Heated Drawers**

LENGTH

24'

36

48"

- Heavy duty stainless steel construction with 11/2" fiberglass insulation
- All drawer liners are 12" front-to-back by 20" side-to-side by 61/2" deep
- · Individual recessed thermostatic control and indicator lamp for each drawer
- Heating element configuration heats quickly and evenly from 100° to 200°F.

RADIANT

CLCHRB-24-NG

**CLCHRB-36-NG** 

**CLCHRB-48-NG** 

- · Adjustable louvers on each drawer retain ideal product moisture levels
- Interchangeable drawers include stainless steel liners that accept standard full-size and fractional steam table pans up to 6" deep
- 4" adjustable non-marking feet

21" NARROW WIDTH	DESCRIPTION	29" WIDE WIDTH	DESCRIPTION
DWN-1-120	1 drawer, 120 volt	DWW-1-120	1 drawer, 120
DWN-1-240	1 drawer, 240 volt	DWW-1-240	1 drawer, 240
DWN-2-120	2 drawer, 120 volt	DWW-2-120	2 drawer, 120
DWN-2-240	2 drawer, 240 volt	DWW-2-240	2 drawer, 240
DWN-3-120	3 drawer, 120 volt	DWW-3-120	3 drawer, 120
DWN-3-240	3 drawer, 240 volt	DWW-3-240	3 drawer, 240



# <u>Counter Cooking</u>

#### REDHOTS<sup>®</sup> W/O INCANDESCENT LIGHTS

RHHL-18	18" Standard Watt Unit
RHHL-24	18" Standard Watt Unit
RHHL-30	30" Standard Watt Unit
RHHL-36	36" Standard Watt Unit
RHHL-42	42" Standard Watt Unit
RHHL-48	48" Standard Watt Unit
RHHL-54	54" Standard Watt Unit
RHHL-60	60" Standard Watt Unit
RHHL-66	66" Standard Watt Unit
RHHL-72	72" Standard Watt Unit
RHHL-84	84" Standard Watt Unit
RHHL-96	96″ Standard Watt Unit
RHHL-108	108" Standard Watt Unit
RHHL-120	120" Standard Watt Unit
RHHL-132	132" Standard Watt Unit
RHHL-144	144" Standard Watt Unit

ALSO AVAILABLE IN HIGH WATT UNITS AND UNITS WITH INCANDESCENT LIGHTS. ASK YOUR SALES REP!

#### **Redhots® Heat Lamps**

- Incandescent lights have dedicated switch
- Units with lights feature 60-watt incandescent bulbs with shatter-proof Teflon coating
- Exterior extrusion constructed of #6063 aluminum
- Interior with aluminized reflector plate to focus heat
- Each element controlled individually
- Red-lighted rocker switch indicates unit is on
- Can be attached with stainless steel brackets or hung from the ceiling using hanging tabs
- Removable wire guards constructed of 10 gauge chrome-plated wire
- Dual and tandem-mount units available
- Made in the U.S.A. Specify 120V, 208V, or 240V

## Rep Con hear two a 6' shie alun bott

#### Redhots® Bulb Warmers

Comes with adjustable frame of heavy-gauge chrome-plated steel; two 250-watt infrared white bulbs; a 6´ three-conductor cord; lamp shields constructed of polished aluminum; and stainless steel bottom plate. 120V

BW-2-120 BW-2-120I

IRIE

120V/500 Watts 120V/500 Watts, with drain insert & pan

(NSF) (ŲL)



## BY THE EAGLE GROUP Redhots<sup>®</sup> Electric

# Countertop Fryers

- Stainless steel construction; 10" x 14" deep-drawn one-piece fry tanks, removable for easy cleaning or filtering, and Robertshaw
- snap action thermostat with indicator light Front mounted controls for
- easier and safer operation



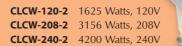
CLEF10-120 CLEF10-240 CLEF102-240

Single Fryer, 6 lb. French Fries/hr., 120V/1800W Single Fryer, 20 lb. French Fries/hr., 208V/240V

Double Fryer, 40-60 lb. French Fries/hr., 208V/240V

#### Redhots® Chef's Line Electric Hot Plates

- Top and front are constructed of highly polished stainless steel
- Exterior wrapper is aluminized steel
- High speed swing-up elements with individual drip pans, removable for easy cleaning
- Infinite controls for accurate heat setting and an off-on light
- 60 cycle single phase
- 2 burners 12" x 24%



## **Redhots® Food Warmers**

- All stainless steel exterior for beauty and durability
- Deep-drawn stainless steel heat well openings ensure wet or dry operation
- Full size have 12" x 20" opening
- 208 or 240V are also available
- 1220FWE-120 1220FWD-120 1220FW2-120\*

7QFW-120

11QFW-120

Full Size Economy, 750 Watts, 120V Full Size Deluxe, 1200 Watts, 120V Full Size Double, 1800 Watts, 120V Round 7 Quart, 550 Watts, 120V Round 11 Quart, 550 Watts, 120V

\* FULL SIZE DOUBLE IS 293/16"W. x 229/16"I.



ounter Equipment

# **Concession Equipment**

## **ChefSeries<sup>™</sup> Convection Oven**

- Heavy duty 430 series stainless steel exterior
- Cooking compartment is porcelainized steel
- Heavy-duty 180° doors with single cool-touch handle open simultaneously
- Up to 525°F operating temperature
- 60,000 BTU/hr power input
- EnviroStar<sup>™</sup> control package with soft-touch knob controls, knob-set timer with large LED, Pulse steam, Cook/Hold touch pad, Hi/Low fan speed and Power-On touch pads

GCSF-ES1 12 Rack Capacity





## Classic Steamro, Jr. Hot Dog Steamer

- Hold 130 dogs and 30-40 buns
- Features top loading lid design for easy access to hot dogs, buns and more
- Side by side design provides more control of heat and humidity
- Bun compartment features a humidity control system and a bun rack to keep buns warm and fresh
- 120V

**35SSC** 18" w. x 15" d. x 15%" h.






POPCORN'S POPULARITY MEANS PROFITS FOR YOUR ESTABLISHMENT WITH UP TO A 70 TO 85% PROFIT MARGIN. IT ALSO STIMULATES BEVERAGE SALES AND REQUIRES MINIMAL LABOR COST.

## Mini JetStar Popcorn Popper

- Popper cabinet has a one-piece clear polycarbonate wrap body and a <sup>3</sup>/<sub>16</sub>" thick polycarbonate door with a one-piece hinge
- Outfitted with a 1000 watt, 4 oz. capacity, aluminum popping kettle with stainless steel exterior shell
- 50 watt flood light supplied with unit
- 50 watt heated corn pan Popper is complete with a
- 6' cord
- 15% w. x 14% d. x 23% h.

#### J4R



JetStar™

**PODCORN PODDERS** INCREASE SALES & PROFITS

• 6 oz. popper pops 135 one oz. servings an hour

2 minute popping cycle Clear drop down panel

Yellow Top

Woodgrain Top

Stainless Top

Antique

(€) NSE (↓) ( €)

2 year warranty

• 120V

39-A

39R-A

39D-A

39S-A

## Pro-Max® Sandwich Grills

- Heavy duty grooved aluminum platens provide superior performance and long life
- 18 gauge stainless steel body
- Unique counter-balanced h
- Thermostat with range 175°F to 550°F
- Front grease trough and drawer
- 6 ft. lead-in cord
- 1800 watt., 120V or 208/240V
- 195/8" w. x 243/4" d. x 323/4" h.

CG14



# Grill Express™ Two Sided Grills

- Heavy-duty, grooved cast iron platens
- Thermostat rated from 17 to 550° and provides accurate sensing of temperature
- Reliable hinge system provides effortless operation
- Removable grease trough
- Large heat resistant handle for safe operation
- 1 year warranty
- 120 or 230V

GX14IG 14" x 10" Cooking Surface

CE

J4R

# Counter Cooking

## Ultra-Max® Gas Hot Plates

- Available in 2, 4, 6 and 8 burner styles
- Sizes available in 12", 24", 36" and 48" widths to fit almost anywhere and suitable for many size pot/pans
- High performance 30,000 BTU 2-piece burner provides superior performance and sectional control
- Heavy-duty cast iron grates stand up to constant use and non-tilt top design makes it easy to slide pots from section to section
- Standing pilot with anti-clogging shield for each burner for easy ignition
- $\bullet$  Manual control valve has  $^{1\!/}_{4}$  turn and gas regulator for temperature control
- Cool to the touch stainless steel front panel and bull nose front
- Heavy-duty 4" adjustable legs Removable crumb tray for easy cleaning
- Floor models available with custom equipment stands

# Ultra-Max® Gas & Electric Griddles

- Thermostatic control with throttling thermostat adjusts from 150° to  $450\,^\circ\text{F}$
- Available in 24", 36", 48", 60" and 72" widths
- Highly polished 1" thick steel plate for superior heat distribution, fast recovery and energy efficient operation
- Heavy-duty all weld body construction with stainless steel front, side panels, bull nose and splash guard
- "Euro-style" design with stylishly curved, ergonomically advanced front panel providing easy access and viewing of controls
- Spatula wide 3½" front grease trough and grease chute for easier cleaning
- Large 6 quart stainless steel grease drawer
- Extra-heavy 4" adjustable legs
- Floor model stands available for free standing unit
- Optional casters available





36" W. GAS HOT PLATE SHOWN

# Ultra-Max® Gas Radiant & Lava Rock Char-Broilers

**U** 

- Exclusive steel radiant with flavor enhancing grooves delivers more heat than traditional cast iron radiants and will not bend or crack due to thermal shock
- Available in 24", 36", 48", 60" and 72" widths to fit any foodservice operation's space requirements
- High performance 20,000 BTU straight tubular steel burners every 6 " of width
- Heavy-duty cast iron grates can be individually positioned (flat or slanted) to accommodate a variety of broiling needs
- Grates are reversible with a thin side for searing and a thick side for more delicate menu items

36" W. GAS CHAR-BROILER SHOWN

UM-1854

- Large capacity S/S water pan for easy clean up
- S/S, 5<sup>"</sup> high, tapered splash guard maintains cleanliness
- Cool to the touch s steel bull nose front
- Heavy-duty 4" adjustable legs
- Floor models available with custom equipment stands



36" W. GAS GRIDDLE SHOWN

30 W. GAS GRIDDLE SHOWN

## Holman Ultra-Max<sup>®</sup> Countertop Conveyor Ovens

LABOR SAVING AND REDUCED EQUIPMENT COST ARE JUST A FEW BENEFITS OF THE ULTRA-MAX HIGH-VOLUME IMPINGEMENT OVEN

- Designed for high-volume commercial food service operations with limited space
- Compact design
- Constructed of stainless and aluminized steel
- Air impingement seals in moisture and flavor plus the airflow design bakes more than traditional ovens
- Ovens use hot air under pressure to deliver unmatched performance and speed
- Electronic controls with large LED display



#### GAS OVEN

- UM-1854
- 40,000 BTU stainless steel burner
- 18" wide stainless steel conveyor belt and 28" baking chamber provide maximum performance
- Extra large  $3\frac{1}{2}$ " opening will accommodate a variety of products
- 54" belt is designed for "First-In First-Out" handling of product

#### ELECTRIC OVEN UM-1850

- 6000 watt metal sheathed element
- Industry leading 18" conveyor belt, 24" baking chamber and 4" product opening accommodate a variety of products
- 50 " stainless steel conveyor belt

Iolman

# **Counter Cooking**

#### **Star Max® Electric Frver**

- Produces 28 lbs. of french fries per hour
- Lift-out 15 lb. fat capacity nickel plated kettle
- One piece all stainless steel cabinet with polycarbonate trim and nickel plated die cast 4″ legs
- · Adjustable high-limit safety thermostat
- Only 41/2 minutes to preheat to 350°F
- 18″ w. x 20″ d. x 17″ h.
- 208/240V

#### 301HLD

**Jounter** 

## Star Max<sup>®</sup> Gas & Electric Griddles

- Manual (gas only) or thermostatic controls
- Available in 15", 24", 36" and 48" widths
- Highly polished 3/4" thick polished steel plate for superior heat distribution, fast recovery and energy efficient operation

❹ (UL)

- · Heavy-duty body construction with stainless steel front, bull nose and 41/2" high tapered splash guard
- Spatula wide 3<sup>1</sup>/<sub>4</sub>" front grease trough and grease chute for easy cleaning
- Large 4½ quart stainless steel grease drawer
- Heavy-duty 4 adjustable legs to fit your countertop lineup requirements

636TD

636MD

536TGD

**QCS®** 

**Star Max® Electric Twin Pot Fryer** 

- Fry up even more of your favorites in this heavy-duty stainless steel electric fryer
- · Has twin, lift-out, 30 lb. fat capacity, nickel-plated kettles with single baskets
- Snap action thermostat and

(NSE)

- 4<sup>1</sup>/<sub>2</sub> minute to pre-heat to 350 • 24" w. x 24" d. x 16¾
- 208/240V

530TD

## Star Max<sup>®</sup> Gas Lava Rock & Radiant Char-Broilers

- Available in 15", 24", 36" and 48" widths
- Designed with high performance 40,000 BTU H-style cast iron burners every 12" of width
- Cast iron burners provide excellent broiling performance
- · Heavy-duty cast iron grates can be individually positioned
- (flat or slanted) to accommodate a variety of broiling needs Grates are reversible with a thin side for searing and a thick

6048CBD

- side for more delicate menu items Large capacity S/S water
- pan for easy clean up Stainless steel,
- 4½" high tapered splash guard
- Cool to the touch S/S bull nose front
- Heavy-duty 4" adjustable legs

48" w. Lava Rock 6148RCBD 48" w. Radiant

Thermostat Gas, 36" w.

Thermostat Electric, 36" w.

Manual Gas, 36" w.

## **Conveyor Toasters**

- · Constructed of corrosion resistant stainless steel
- Forced convection keeps the toaster cool to the touch and extends the life of critical components
- Quartz infrared heaters provide faster, more consistent heating
- Variable speed and top/bottom heat control
- Heated holding area to keep toast at the perfect temperature

QCS1-350

QCS3-1300



(NSE)

QCS1-350 QCS3-1300 QCS2-1200B 350 Slices/Hour, 14¼" w. x 18%" d. x 13¼" h. 1300 Slices/Hour, 181/2" w. x 223/8" d. x 155/8" h. 1200 Bagel Halves/Hour, 14½" w. x 22¾" d. x 15½" h. QCS2-1200B



(NSE)



#### **Countertop Steamers**

- Patented convection steam distribution system
- Requires no fan or blower
- Boilerless design
- Preheat time less than 5 minutes
- Configurable
- Low maintenance
- 3 year warranty on electric units
- 24/7 warranty





# Heavy Duty Counterline

- 1" thick smooth polished plate
- Stainless steel front and sides
- 30,000 BTU every 12"
- Hidden grease drawers
- Exclusive NO COLD Zone
- Imbedded load sensing thermostat
- "Insta-on" thermostatic controls
- 24/7 warranty



#### CHAR-BROILERS

- Field convertible from radiant to briquette
- Stainless steel burner and cast iron grates
- 40,000 BTU every 12"
- Hidden grease drawers
- Two position, two-sided cooking grates
- Built-in splash guard
- Universal gas regulator in rear
- 24/7 warranty



#### **OPEN TOP**

- 33,000 BTU non-clogging burners
- Flush top grate design for pan mobility
  - Full width crumb tray
  - Stainless steel front and sides
    Available with 2, 4, or 6 burners and step-ups or
- with a 6 burner step up WOK (33,000 BTU)
- 24/7 warranty

Gounter Equipme

# **Counter Cooking**



#### **Hot Food Merchandiser**

- Illuminated display
- · Convenient accessible front & rear sliding doors

(NSE) (ETD)

- Humidified
- Excellent point-of-sale
- Sliding doors can be locked
- 26" x 17½" x 25"
- Also available in 36" or 48" widths
- FMA7026

# **Counter Cooking**





## Series 600 Gas **Char-Broilers**

- Runner tube pilot system • Top grid with free-floating round rods
- and standard spacing Stainless steel water tubs
- 6" stainless steel front service shelf
- · Utility bar conveniently stores cooking utensils close at hand



MODEL	24	30	36	48	60	72
WIDTH	24″	30″	36″	48″	60″	72″
BTU	60,000	90,000	105,000	150,000	195,000	240,000
<b># BURNERS</b>	4	6	7	10	13	16
COOKING ARE	<b>A</b> 513″	662″	810″	1,107″	1,404″	1,704″

#### **HEAVY CAST-IRON REVERSIBLE TOP GRIDS**

The new cast iron top grid option is available in standard spacing  $(\frac{3}{16}'')$  and fish spacing  $(\frac{3}{16}'')$ . Both sizes are reversible to provide a standard or thin brand by simply flipping over.



#### **Gas Griddles**

#### **EXTERIOR CONSTRUCTION:**

- Heavy 1" thick griddle plate
- · Double walled and reinforced stainless steel cabinet
- No exposed fasteners allowing easy cleanup

#### **STANDARD ACCESSORIES:**

- Snap action thermostat
- 15,000 BTU burner for every 6" of griddle
- Thermostatically controlled every 12" of griddle
  - Front grease trough
- Large 3.75 gal. grease container (two on 72" model)



MODEL	MKG24	MKG36	MKG48	MKG60	MKG72
WIDTH	24"	36″	48″	60″	72″
OVERALL HEIGHT	231/32"	231/32"	231/32"	231/32"	231/32"
WORKING HEIGHT	165/32″	165/32″	165/32″	165/32″	165/32″
GREASE BOX CAP.	3.75 gal. x 2				
# OF CONTROLS	2	3	4	5	6
BTU	60,000	90,000	120,000	150,000	180,000

# Merchandisers & Toaster



## **Racer Counter Top Display Merchandisers**

NEW, GREAT LOOKING DISPLAY MERCHANDISER THAT KEEPS A VARIETY OF PACKAGED FOODS HOT...AND PROVIDES FAST AND EASY ACCESSIBILITY TO THE CONSUMER

- Available in one or two shelf versions, either in a flat shelf or slanted design
- Racer Merchandisers keep wrapped product at NSF safe temperatures
- through a system of infrared overhead heat and a thermostatically controlled heated base
- The Racer line is the most durable and sturdy merchandiser on the market... infrastructure and support is made of solid stainless steel
- Unit will not sway from side to side or sag in the middle
- Heated base is designed with special coated aluminum that transfers heat efficiently, plus allows boxes and wrapped products to smoothly slide down toward the front
- Tempered glass end panels allow maximum visibility, while shatter resistant incandescent lights enhance the overall presentation

#### HORIZONTAL MERCHANDISERS

DMXS-30H	Single Shelf
DMXD-30H	Double Shelf
SLANTED MERCHAN	NDISERS
DMXS-30S	Single Shelf
DMXD-30S	Double Shelf

30" w. x 27¼" d. x 18" h. 30" w. x 271/4" d. x 271/2" h.

30″ w. x 27″ d. x 23″ h. 30" w. x 27" d. x 32<sup>3</sup>/<sub>4</sub>" h.

#### **Overhead Warmers**

#### **DELIVERS 22% MORE HEAT**

- These Overhead Warmers are made with special "mirror finished" stainless steel reflectors that generate over 22% more heat
- Pilot lights, toggle switch and mounting brackets come standard
- · Infinite control available for maximum temperature management
- Single units are 6" wide and 21/2" high
- 120V, 208V, or 240V

FD-24H-T	24" l., 575 Watts
FD-36H-T	36" l., 920 Watts
FD-48H-T	48" l., 1265 Watts





### **AT Express<sup>™</sup> Toaster**

- Produces over 300 slices per hour
- Outperforms any 120V pop-up toaster
- Front loading variable speed control, superfeeder and 11/2" high product opening
- Extended superfeeder and warming area to allow for high volume production
- Stainless steel construction
- 10" wide conveyor belt
- Protects your employees with "Cool Touch" exteriors
- Requires 35% less space than traditional conveyor toasters
- One year limited warranty
- 120V or 230V

**AT-Express** 153/64" w. x 173/16" d. x 131/4" h., 1725 Watts



# **Broilers, Griddles, Hot Plates & Ovens**



#### **Gas Char-Broilers**

- · Char-Rock broilers feature thin-line meat searing grates, installed regulator and shut-off valves
- S/S construction with cast-iron rock holder under grates
- Bull nose front protects from burns
- · All stainless and aluminized steel construction

#### CHAR-ROCK

GCRB-24H GCRB-36H RADIANT GCB-24H GCB-36H

24" w., 2 Burners, 80,000 BTU 36" w., 2 Burners, 120,000 BTU

24" w., 2 Burners, 80,000 BTU 36" w., 2 Burners, 120,000 BTU



- Stainless and aluminized steel construction
- 4" adjustable legs
- · Units shipped Natural gas and field convertible to LP



#### MANUAL CONTROLS

GGM-24H	24 " w., 2 Burners, 50,000 BTU
GGM-36H	36 " w., 2 Burners, 75,000 BTU
THERMOSTATIC CON	NTROLS
GGT-24H	24 " w., 2 Burners, 50,000 BTU
GGT-36H	36 " w., 2 Burners, 75,000 BTU



- · Heavy duty S/S construction with cast iron grates and burners
- 30,000 BTU/hr. burners
- Stainless steel drip pan
- · Units shipped Natural gas and field convertible to LP

GHP-2H	12" w., 2 Burners, 60,000 BTU
GHPW-2H	24" w., 2 Burners, 60,000 BTU
GHP-4H	24" w., 4 Burners, 120,000 BTU

#### X\*WAV<sup>™</sup> Radiant Pass-Through Conveyor Oven

- Cutting edge controls and infrared heat systems deliver an "extreme" level of heat energy to your sandwiches, pizzas or breads
- · Will broil, toast, bake or warm. Heat penetrates deeper into thick products
- Conveyor speed can be set between speeds that are slow
- (12 minutes) to a maximum speed of 30 seconds
- 8" long crumb trays are provided on either end of the toaster
- Extended conveyor shelves are available for both "entrance or exit" areas · Fully insulated top and sides provide "Cool to the touch" exteriors
- 4" heavy duty legs are included
- Units can stack three high
- 1 year limited warranty
- Specify voltage: 208V or 240V

4100 Watts, 381/4" w. x 24" d. x 18" h., UL and UL Sanitation XWAV1417A XWAV1422 5400 Watts, 43" w. x 241/2" d. x 18" h., UL, EPH & CE XWAV1829 7200 Watts, 501/2" w. x 28" d. x 18" h., UL, EPH & CE

COMES WITH EXTENDED SHELVES FOR EASY PRODUCT HANDLING.



 $( \mathfrak{D} )$ 

100

# Warmers & Fryer

## **Countertop Food Warmers**

- · Round countertop warmers with spun aluminum pot and band heating element
- · Fully insulated
- Positive-off thermostat is adjustable from 90° to 190°F.
- 120V

Counter Equipmen

LLW-4	4 qt.	81⁄8″ dia. x 85/8″ h.
LLW-7	7 qt.	10¾″ dia. x 85‰″ h.
LLW-11		12¾″ dia. x 8¾″ h.
SOUP WA	RMER/CO	OKER
LLSC-7	7 qt.	10¾″ w. x 10¾″ d.
LLSC-11	11 qt.	12¾″ w. x 12¾″ d.



#### **Food Warmer**

- Hold food at correct serving temperature
- Accepts all adapter pans for 12" x 20"
- Stainless steel warming pan
- Positive-off thermostat
- Wet or dry operation
- 120, 208 or 240V

## **Round Corners Cook 'N Hold**

- Molded high impact plastic exterior will not dent, scratch resistant, cooler to the touch
- Feet molded in place
- Stacks for transport
- · Performance tested to achieve consistent heat-up and recovery
- Bulb and capillary thermostatAA
- 120V



14¾" w. x 30½" d. x 12¾" h. w/4" legs SMPT

(NSE) (T).

**SHW-1220** 12<sup>1</sup>/<sub>2</sub>" w. x 9<sup>1</sup>/<sub>2</sub>" h. x 22<sup>1</sup>/<sub>2</sub>" d.



148

# Cooking & Warming Equipment



#### **Ventless Gas Fryer**

- 30 lb. oil capacity
- Twin 15 lb. steel fry pots
- 2 basket lift mechanisms
- Positive-off thermostats
- Unique, totally self-contained hood system exceeds EPA emission standards
- Ansul® R-102<sup>™</sup> Fire Suppression System meets NFPA 96 requirements to provide the ultimate protection
- Swing-up element, located below the baskets, allows easy removal of the fry pot for cleaning
- Element is heavy-duty stainless steel with low watt density for longer oil life



#### WVF-886

Produces 600 - 2 oz. servings of fries/hr. or 40 lb. of chicken/hr.  $42\frac{3}{2}$  w. x  $35\frac{3}{8}$  d. x  $77\frac{3}{16}$  h. (w/6" Legs)

#### **Heavy Duty Drawer Warmer**

- Deep drawers accept all standard 12" x 20" pans up to 6" deep
- · Individual controls on each drawer for temperature and humidity
- 120V









HD

HD

HD

HD



- Two burners per section with individual controls
- Heavy cast iron burners 26,000 BTU each
- Cast iron grates
- 30¾″ d. x 15″ h.





 HDHP-1230G
 2 Burners

 HDHP-2430G
 3 Burners

 HDHP-3630G
 4 Burners

 2 Burners
 12 ″ w., 52,000 BTU/hr.

 3 Burners
 23¾ ″ w., 64,000 BTU/hr.

 4 Burners
 35¾ ″ w., 156,000 BTU/hr.

**€₽**°

(NSF.)

## **Gas Counter Griddles**

- Heavy duty
- <sup>3</sup>/<sub>4</sub>" thick griddle plate
- Cast iron burners 30,000 BTU each
- 300 series stainless steel housing
- Manual controls
- 33¼″ d. x 17″ h.



HDG-2430G	2 Burners	241/8" w., 60,000 BTU/hr.
HDG-3630G	3 Burners	361/8" w., 90,000 BTU/hr.
HDG-4830G	4 Burners	481/8" w., 120,000 BTU/hr.



## **Heavy Duty Gas Char Broilers**

- · Char-broiled flavor, aroma and branded appearance for meat
- Heavy cast iron burners are individually controllable
- Removable radiants and two-position cast iron grates for easy cleaning
- Legs, grease pan and scraper/brush provided
- 301/2" d. x 181/2" h. with 4" legs



CB-1230G	2 Burners	י 12″ י
CB-2430G	4 Burners	24″ י
CB-3630G	6 Burners	36″ י
CB-4830G	8 Burners	48″ ง

12" w., 40,000 BTU/hr. 24" w., 80,000 BTU/hr. 36" w., 120,000 BTU/hr. 48" w., 160,000 BTU/hr.

# **Food Warmers**

## **Decorative Heat Lamps**

- Fashionable designs to hold food warm and enhance restaurant décor
- These warmers are available in different stylish shades and a variety of colors to match any interior design
- Offers great flexibility

Counter

- Mix and match the eight lamp shade styles with any of the eight different mounting arrangements (R, RT, C, CT, S, ST, P, A), four switch location options
- Choose from **Designer** powdercoated colors of warm red, navy blue, white granite, gray granite, hunter green, black, or gloss colors of gleaming gold, classic chrome, bold black, smooth white, radiant red, brilliant blue, bright nickel and bright brass
- Available in 120V or 240V
- $\bullet\,$  Bulb available in 250 watt (standard) or 375 watt

#### SHADE DIMENSIONS

DL-400	61⁄8″ dia. x 81⁄2″ h.
DL-500	61⁄8″ dia. x 81⁄2″ h.
DL-700	6½″ dia. x 8½″ h.
DL-725	9½″ dia. x 8½″ h.
DL-750	11″ dia. x 8½″ h.
DL-760	12½″ dia. x 8½″ h.
DL-775	10½″ dia. x 8½″ h.
DL-800	11″ dia. x 8½″ h.

# Glo-Ray® Infrared

- Food Warmers
- Available in lengths from 18 " to 12'
  Sturdy continuous aluminum housings diminents and investigation.
- eliminate sagging • Pre-focused heat maintains serving temperatures
- Ionger without continuing to cook the food
  All models feature a two year element guarantee
  130/ 300/ a 200/
- 120V, 208V or 240V

## Glo-Ray<sup>®</sup> Portable Food Warmers

- Keep food hot at kitchen work areas, waitress pickup stations or customer serving points
- Available with or without a heated base
- All units are factory pre-wired with 6 ' cord and plug, ready to use
  Optional accessories include infinite control,
- shatterproof lights and food holding pans
- 120V

GRFFBL SHOWN WITH OPTIONAL FOOD HOLDING PANS AND TRIVETS

(NSE)

UL CE NSE

## Ultra-Glo® Portable Food Warmers

- Perfect for fry stations Model UGFFL is designed with a greater distance between the heating element and the holding pan than those with metal sheathed elements
- This distance, combined with the compact element housing, makes it more convenient to dump a basket of fried food into the holding pan while maintaining proper food temperatures
- The special ceramic element emits radiant heat that blankets the target surface and food product
- The ceramic portable food warmer comes with a 6<sup>--</sup> cord and plug attached

UGFFL

SHOWN WITH OPTIONAL TRANSLUCENT GLOSS FINISH WITH ACCESSORY FRY RIBBON AND FOOD PAN



36" WITHOUT LEGS

**GRA & GRAH MODELS** 

## **Drawer Warmers**

- Hold everything from meat to vegetables to rolls
- Available in 1-, 2-, 3- and 4-drawer, free standing models and 1-, 2- and 3-drawer, built-in units
- Rugged stainless steel construction
- Each drawer features adjustable sliding vents and individual thermostatic controls
- Insulated top and sides provide maximum energy efficiency
- 120V, 208V or 240V





# **Food Warmers & Display Cases**

#### **Glo-Ray® Heated Stone Sheives**

- Ideal for use on buffet lines and hors d'ouevre displays
- · Adjustable thermostat controls allow surface temperature to range from 100° to 200°F.
- 4 Decorative colors: Gray Granite, Bermuda Sand, Night Sky and Sawgrass
- 120V

## **Glo-Ray® Designer Heated Shelves**

- Portable warmer available in heated surface lengths from 23<sup>3</sup>/<sub>4</sub>" to 71<sup>3</sup>/<sub>4</sub>"
- · Features a thermostatically-controlled heated base
- 6' cord and plug included
- Designer color & Designer inset panel color available in: Navy Blue, White Granite, Hunter Green, Gray Granite, Black or Warm Red







CE

GR2S-30 SHOWN WITH HUNTER GREEN INSET PANELS AND ACCESSORY PIZZA PANS

## **Glo-Ray® Designer Buffet Warmers**

- Ideal for holding hot food safely on buffet lines or temporary serving areas
- · Featuring infrared heat above and thermostatically-controlled heat below
- · Shatter-resistant incandescent lights enhance food appeal
- · Breath protectors provide safe serving environment
- Designer color & Designer inset panel color available in: Navy Blue, White Granite, Hunter Green, Gray Granite, Black or Warm Red

GR2BW-30

SHOWN WITH WARM RED INSET PANELS AND ACCESSORY FOOD PANS



#### **Glo-Ray®** Designer Merchandising Warmers

- Ideal for marketing hot wrapped or boxed product
- · Available in one- or two-tier models
- · Slant or horizontal hardcoated shelves
- · Features controlled top and bottom heat • Offers the convenience of self-serve and the
- efficiency of kitchen-to-serve holding · Incandescent lighting showcases hot food
- Designer color & Designer inset panel color available in: Navy Blue, White Granite, Hunter Green, Gray Granite, Black or Warm Red



GR2SDS-30D SHOWN WITH NAVY BLUE **INSET PANELS** 

CORPORATI

## **Glo-Ray®** Designer **Heated Display Cases**

#### THESE WARMERS PLACE THE FOCUS ON THE PRODUCT WHILE HOLDING HOT FOOD SAFELY AT PROPER SERVING **TEMPERATURES**

- Curved tempered glass design with rollerless sliding doors
- Available in one- or two-tier models
- · Available with or without humidity
- Available with flip-up doors
- Cool-base stainless steel construction

Navy Blue, White Granite, Hunter Green,

- Hinged front glass panel tilts forward for easy cleaning Shatter-resistant incandescent lights enhance product display
- while safe-guarding food products from bulb breakage · 2-year heating element warranty
- Available in 6 Designer powder coated colors:

Gray Granite, Black or Warm Red

GRCDH-3PD SHOWN WITH PAN SKIRT, **OPTIONAL DESIGNER COLOR &** ACCESSORY FOOD PANS

CE

# Food Warming

## **Display Warmers**



#### **GLO-RAY<sup>®</sup> HEATED DISPLAY CASES**

- Designed for "show and sell" areas
- Made of sturdy stainless steel and aluminum, they feature tempered glass sides and rollerless sliding doors
- A metal element directs heat from above while the thermostatically controlled base conducts heat from below
- 120V

GRHDH-2P SHOWN WITH OPTIONAL DESIGNER COLOR AND ACCESSORY FOOD PANS



#### GLO-RAY<sup>®</sup> BUFFET AND DISPLAY WARMERS

- Ideal for holding hot food on buffet lines or at temporary serving areas
- These food warmers feature infrared heat above and thermo-controlled heat below

etizing Hat Sandwiches

Delicious Mini Pizzas

- All models include incandescent lights, breath protectors and cord and plug set
- 120V





GRHW-2P SHOWN WITH

**GRSDS-30D** 

WITH DUAL

**SLANT SHELF** 

& OPTIONAL

SIGNHOLDERS AND SIGNS

SHOWN

GLO-RAY<sup>®</sup> SANDWICH DISPLAY WARMER

- The perfect way to merchandise hot, fast foods
- Designed specifically for wrapped or boxed product only
- It offers the convenience of self-serve and the efficiency of kitchen-to-server holding
- Available with slant or horizontal shelves and in single or dual models
- Made of extruded aluminum and stainless steel with
- tempered glass end panels and hardcoat shelves
- 120V

## **Built-In Heated Wells**

- · Keep hot food at safe serving temperatures
- Full sized wells, grouped together in a modular fashion to provide customers with a complete steam table contained within one piece of equipment
- Choose from 1 to 5 well configurations, as well as voltage, fill, drain, and mounting options
- Each well has its own individual control to regulate the temperature of each separate food offering.
- Longer holding times with more accurate temperatures.
- EZ locking hardware for quick installation
- Thicker stainless steel construction and solid braised joints for durability





# **Display Cabinets**

#### Flav-R-Savor® Large Capacity Merchandising Cabinets

- These eye-catching countertop cabinets are designed for convenience and quick sales
- · Available in either black or clear anodized aluminum finish
- Have convenient French-style doors with tempered glass sides
- 6' cord with plug
- Incandescent display lights showcase your product
- Custom graphic decals available
- 321/8" w. x 25" d. x 323/4" h.
- 120V



**(h**)



WFST-1X SHOWN W/ ACCESSORY SHEET PANS AND DECALS

## Flav-R-Savor® Holding and Display Cabinet

- Build your daily sales volume with the Flav-R-Savor cabinets that keep food at optimum serving temperatures longer using controlled moisturized heat
- Contemporary-styled merchandiser features tempered glass sides and fluorescent lighting to heighten product awareness
- 22½″ w. x 24″ d. x 32½″ h.
- Options include **Designer** colors and accessory rotating or stationary display racks, food decals and double doors





# Flav-R-Fresh® Impulse Display Cabinets

- Perfect for convenience foods
- Controlled moisture heat holds foods longer using minimum
- counter spaceAll models have stainless steel cabinet with tempered glass sides
- and incandescent lights
  A variety of display racks, food decals and door configurations are available
- 18" w. x 19½" d. x 27½" h.
  120V





GLASS DOOR MERCHANDISERS HELP KEEP PRODUCTS AND MAJOR BRANDS WITHIN EASY REACH OF THE CUSTOMER, GIVING THE OPTION OF SELF SERVICE WHICH PROMOTES IMPULSE BUYING AND ... INCREASES SALES VOLUME.

#### Flav-R-Savor® Portable Holding Cabinet

#### FSHC-7-1

- Thermostatically-controlled heat and humidity holds hot
- food at optimum serving temperatures longer
- Allows preparation of food in advance of peak serving periods
- Electrical components, controls, and water reservoir are located at the top for easy access
- Adjustable humidity and temperature controls, digital temperature readout, insulated side walls, field reversible glass doors, 4" swivel casters with wheel locks and 6' recessed cord and plug are standard
- Convenient tray slides hold up to 7 food pans, easily removed for cleaning
- 22<sup>3</sup>/4″ w. x 29<sup>1</sup>/2″ d. x 35<sup>1</sup>/8″ h. 120V

**S₽**∘

(NSF)

# <u>Toasters</u>

#### **Pop-up Toasters**

- Evenly toasts a variety of bread products including bagels, Texas toast, waffles, and English muffins
- TPT-120 model toasts up to 220 slices per hour and has four self-centering 11/2" wide slots
- TPT-208, -240 models toast up to 320 slices per hour and have four self-centering 1<sup>3</sup>/<sup>"</sup> wide slots
- Durable stainless steel construction
- Individual toasting controls
- Removable crumb tray for easy cleaning
- 6' cord with plug

**Counter Equipmen** 





ANINGE ST AIR CURTURN FARS FOR CUSTOME FOR 1975

 TPT-120
 220 Slices/Hour

 TPT-208
 320 Slices/Hour

13½″ w. x 12¾″ d. x 8¼″ h.

13½" w. x 14½" d. x 9¼" h.



#### **Toast-Qwik® Conveyor Toasters**

- Exclusive patented ColorGuard sensing system monitors cabinet temperature and adjusts conveyor speed during high usage periods to assure uniform toast
  State-of-the-art electronic controls precisely regulate both top and
- bottom heating elements for perfect golden toasting every time
- Power save mode with indicator light saves energy and money during slow periods
- Includes toast collector pan, toast feed ramp, removable crumb tray and 6<sup>°</sup> cord and plug





**TQ-400** 6 Slices/Minute
 14½" w. x 17¾" d. x 14¾" h.
 120V, 208V or 240V

 **TQ-800H** 13 Slices/Minute
 14½" w. x 22¾" d. x 16⅛" h.
 208V or 240V



### **Toast King® Conveyor Toaster**

- Ideal for high volume, on demand toasting
- This conveyor toaster features speed control, manual advance and three basket access for fast loading
- Toasts up to 960 slices per hour
- Fully insulated for cooler operation
- 208V and 240V

**TK-100** 16 Slices/Minute 22 " w. x 175/8" d. x 33 " h.

## **Toast-Rite® Conveyor Toaster**

- The perfect alternative to pop-ups
- Toasts bread, buns, bagels and English muffins: 480 to 600 slices per hour
- Standard features include speed control, manual advance and 4 cord with plug
- All heating elements are warranted against burnout and breakage for two years
- 208V and 240V

TRH-60 10 Slices/Minute

 $17^{1\!/_2}$  " w. x  $27^{5\!/_8}$  " d. x  $16^{1\!/_4}$  " h.





(NSE)

CE

**€₽**°



# <u>Microwaves</u>

# Commercial Microwaves

- 1.2 cubic foot capacity
- Stainless steel interior and exterior
- 10-minute digital dial timer
- Timer automatically resets when the door is opened
- See-through door and lighted interior
- Durable construction for years of commercial foodservice use
- Limited 3 year warranty 120V

ALD10D1000 Watts, 1 Power LevelALD10DT1000 Watts, 5 Power Levels

#### **Commercial Microwaves**

- 1.2 cubic foot capacity
- 100 programmable menu items
- 5 power levels
- Four-stage cooking option
- x2 multiple quantity pad
- Time entry option for added flexibility
- Braille touch pads
- Durable stainless steel exterior and interior
- Full 3 year warranty

**Commercial** 

- RFS12MPSA 1200 Watts
- RFS18MPS 1800 Watts



- Microwaves • Durable construction and unsurpassed
- Durable construction and unsurpassed quality provide years of reliable foodservice use
- 1.2 cubic foot capacity
- See-through door and lighted interior
- Limited 3 year warranty

**RCS10DA** 1 Power Level, 6-Minute Dial Timer

 RCS10MPA
 5 Power Levels, 10 Programmable Timing Pads

 RCS10MPSA
 5 Power Levels, 100 Program Memory, 4 Cooking Stages & x2 Quantity Pad

#### Heavy Duty Commercial Microwave Ovens

- Unique method of energy distribution provides superior even-heating
- Stainless steel inside and out
- Multiple quantity pad automatically figures cook times for up to 8 portions
- 11 power levels
- Stores up to 100 program settings
- Full 3 year warranty

RC17S	1700 Watts
RC22S	2200 Watts
RC30S	3000 Watts

## C-Max Heavy Duty Compact Microwave Ovens

- Unique method of energy distribution to provide superior even-heating virtually eliminating hot and cold spots
- Durable, space saving stackable design
- Stainless steel interior and exterior
- 100 programmable menu items,
- 4-stage cooking and x2 quantity padFull 3 year warranty

HDC12A	1200 Watts
HDC18	1800 Watts
HDC21	2100 Watts



(NSF.)

(NSF.)



mana

(NSF.)







#### **Commercial Combination Oven** BAKES AND BROWNS FOUR TIMES FASTER THAN TRADITIONAL METHODS

- Combines up to 475° F of convection cooking with 1400 watts of microwave heating
- 1.2 cubic foot capacity
- 100 programmable menu items
- EZCard Menu Management System updates
- programming in seconds.Four stage cooking option
- 11 power levels
- Automatic voltage sensor automatically adjusts for 208V or 230V installation
- User-friendly controls require minimal user training
- Teflon-coated stainless steel interior
- Limited 3 year warranty
- ACE14 2700 Watts (convection)/ 1400 Watts (microwave)





#### High Speed Commercial Combination Oven COOK FOODS UP TO 15 TIMES FASTER THAN TRADITIONAL COOKING METHODS

- Combination of radiant, convection and microwave to quickly toast and heat a variety of products
- Stores up to 360 menu programs to simplify cooking and ensure consistent results
- User-friendly controls require minimal user training
- Catalytic convertor filters grease and odors from air
- EZCard Menu Management System
- simplifies menu programming updates
- Durable stainless steel exterior and interior
- Limited 3 year warranty





# ounter Equipment

# Microwave Ovens & Rice Cooker

NE-1054

NE-1024

#### **Commercial Microwave Ovens**

#### • 1000 Watts

- "Grab and Go" door handle
- Unique bottom energy feed
- Holds 1 half size, 6" d. pan w/cover
- Compact, 20<sup>1</sup>/<sub>8</sub>" w. x 12" h.
- 3-year on-site limited warranty
- 120V

#### NE-1024

- Stainless steel front
- 6 Minute dial timer, 16<sup>%</sup>/<sub>16</sub>" d.

#### NE-1054

- Stainless steel front
- Touch-control keypad with braille, 16% '' d.
- 10 programmable memory pads

#### NE-1064

Counter Equipmen

- All stainless steel interior and exterior
- 3 power levels, 16<sup>3</sup>/<sub>8</sub>" d.
- 10 programmable memory pads







#### **Commercial Microwave Ovens**

- Two magnetrons provide top and bottom energy feed
- Large 0.6 cu. ft. oven capacity accommodates one 6" tall half pan
- · Programmable memory pads, three power levels
- Stainless cabinet and cavity, see-through oven door with a patented safety seal system
- "Grab and Go" door handle
- 16<sup>5</sup>/<sub>8</sub>" w. x 20" d. x 13<sup>3</sup>/<sub>16</sub>" h.

	NSE
--	-----

NE-1257	1200 Watts, 120V
NE-1757	1700 Watts, 208 or 230-240
NE-2157	2100 Watts, 208 or 230-240



#### **Commercial Electric Rice Cooker**

• Large cooking capacity - cook up to 75 portions in approximately 30 minutes

NSF

- New dent resistant pan
- "Keep warm" feature
- Built in thermostat maintains heat at a precise and uniform level
- A specially sheathed element heats the pan from the bottom to minimize heat loss
- Built-in safety thermal fuse
- Auto shut-off
- Stainless steel lid
- 120V
- 16<sup>7</sup>/<sub>8</sub>" w. x 14<sup>7</sup>/<sub>16</sub>" d. x 11<sup>7</sup>/<sub>8</sub>" h.

SR-42HZP



# Microwave Ovens

## **Commercial Microwave Ovens**

- Steamer alternative
- Holds two 4" tall, full-size steam table pans with covers
- 4 magnetrons (heating elements)
- Top and bottom energy feed
- Large oven capacity: 1.6 cu. ft.
- Chef technical support
- 8 programmable memory pads
- 16 memory capability
- Shift key (AM-PM)
- Programmable or dial timer
- 3-stage cooking
- 5 power levels
- Drop down counter-style door
- Self diagnostics
- Digital display
- Program list/Cycle counter
- Removable center shelf
- Tone control
- Stainless steel cabinet and cavity
- Easy to clean air filters
- See-through oven door with "Grab & Go" door handle
- Easy-to-change interior oven light
- 208/230-240V, 60 Hz, single phase (30A)
- 25<sup>%</sup>/<sub>16</sub>" w. x 20<sup>3</sup>/<sub>4</sub>" d. x 18<sup>%</sup>/<sub>16</sub>" h.

**NE-3280** – 3200 Watts **NE-2180** – 2100 Watts



IDEAL FOR HEAVY VOLUME MICROWAVE AND STEAMING APPLICATIONS IN RESTAURANTS, SUPERMARKETS, DELICATESSENS, SCHOOL FOOD SERVICE, HEALTH CARE AND BANQUET CATERING.

SONIC STEAMER

NE-2180

#### USING A MICROWAVE?

- DO NOT COOK EGGS IN THE SHELL. PRESSURE WILL BUILD UP INSIDE THE SHELL AND IT WILL EXPLODE. DO NOT REHEAT COOKED EGGS UNLESS THEY ARE SCRAMBLED OR CHOPPED. PUNCTURE THE YOLK BEFORE COOKING EGGS.
- DO NOT HEAT OIL OR FAT FOR DEEP FRYING.
- PIERCE THE "SKIN" BEFORE COOKING POTATOES, WHOLE SQUASH, APPLES OR ANY FRUIT OR VEGETABLE WHICH HAS A SKIN COVERING.
- CASSEROLES AND SAUCED ITEMS SHOULD BE HEATED IN STRAIGHT SIDED CONTAINERS.
- PLASTIC, FOAM AND PAPER PLATES SHOULD NOT BE USED WHEN HEATING HIGH FAT OR SUGAR FOODS SUCH AS BARBECUE AS THE HEAT FROM THE FAT AND SUGAR MAY DISTORT THE PLATE.
- MOST FOODS HEAT BETTER IF THEY ARE COVERED. COVERING RETAINS THE HEAT THAT HAS BEEN CREATED, REDUCES DEHYDRATION AND HELPS KEEP THE OVEN CLEAN. THERE SHOULD BE AN OPENING FOR STEAM TO ESCAPE FROM THE FOOD.





# **Cooking / Warming**

## **Food Warmer**

#### FW-1200W

- Constructed of a heavy stainless steel housing for excellent durability
- . Interior liner made of 20 gauge 18/8 stainless steel
- Steel "element support" stabilizes heating elements and reflects heat toward food, providing even heat distribution
- Maintains food temperatures in excess of 140° (the requirement for safe food service.)
- Easy to clean
- Exterior Dimensions: 221/2" l. x 141/2" w. x 91/4" h. .
- Interior Dimensions: 20" l. x 12" w. x 61/2" h.
- 120V 1200 watts

## **Rice Cooker**

#### RC-0030

**Counter Equipmen** 

- An absolute must for any kitchen - cooks and warms rice for extended periods
- 30 cup capacity
- · Keep warm feature
- · Includes stainless steel lid with clear viewing top, aluminum insert, oversized plastic fork and clear plastic 4-cup measuring cup
- 110-120V



# ADCRAFT

100



(NSE

(ŲĽ)

#### · Holds up to 11.4 guarts of liquid for all of your warming needs

- The 11.4 quart insert and lid are constructed of heavy duty stainless steel
- The soup kettle is constructed with a scratch and dent resistant high impact plastic exterior and an infinite switch
- Excellent for delis, dining rooms, cafeterias and food counters
  - 110-120V

## **Hot Dog Roller Grills**

- Body constructed of 304 stainless steel with a high torque motor
- Rollers constructed of 304 stainless steel with 360° of rotation
- 7 & 9 roller models offer 2 independent knobs to control front and back rollers
- · Easy to clean



5 Roller Grill RG-05 **RG-07** 7 Roller Grill **RG-09** 9 Roller Grill

12 Hot Dogs Cap. 18 Hot Dogs Cap. 24 Hot Dogs Cap.

CE

# **Panini Grills**

- Made with heavy duty cast iron plates
- · Stainless steel construction
- Temperature control from 120°F to 570°F · Includes removable stainless steel oil
- tray and brush for easy cleaning
- 120V, 1750 watts

SG-811E Panini Grill w/Ribbed Plates SG-811E/F Panini Grill w/Flat Plates

### Sandwich Grills

• Grill both sides of the sandwich without flipping it

 $\epsilon$ 

- Stainless steel construction
- Temperature control from 120°F to 570°F
- Includes removable stainless steel oil
- tray and brush for easy cleaning
- 120V, 1750 watts

SG-811	Single Grill w/Ribbed Plates
SG-811F	Single Grill w/Flat Plates
SG-813	Double Grill w/Ribbed Plates



22<sup>3</sup>/<sub>4</sub>" x 8<sup>1</sup>/<sub>2</sub>" x 8" 22<sup>3</sup>/<sub>4</sub>" x 12" x 8" 22<sup>3</sup>/<sub>4</sub>" x 15<sup>1</sup>/<sub>3</sub>" x 8"

## **Deep Frvers**

- Constructed of heavy duty stainless steel for durability
- Temperature control adjusts from 120°F to 375°F

6 liter tank capacity



DF-6L Single Tank, 120V 1750 Watts/Tank DF-6L/2 Double Tank, 120V 1750 Watts/Tank

COOKS 25 LB. PRODUCT/HR. DF-12L Single Tank, 208V 3250 Watts/Tank DF-12L/2 Double Tank, 208V 3250 Watts/Tank

158

# **Rice Cookers & Acrylic Stemware**



Jounter Equipin